

Information Fusion Centre

Colombo - Sri Lanka

IFC Monthly Report January 2025









0094 11 244 1454



MARITIME INCIDENT BULLETIN MONTHLY MAP JANUARY 2025

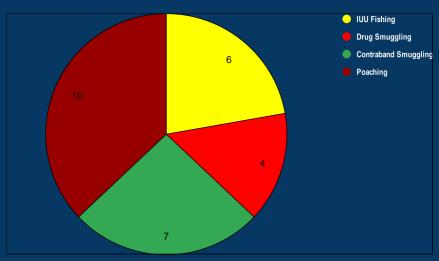
OVERVIEW

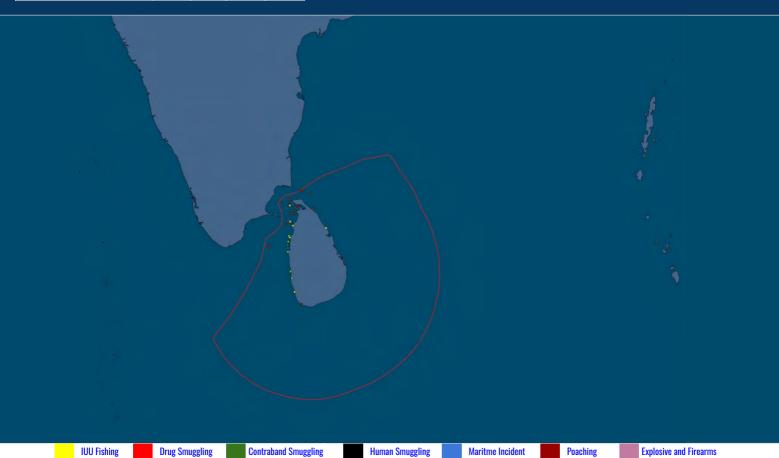
MARITIME SECURITY INCIDENTS (2020-2025)



INCIDENTS IN BRIEF

INCIDENT TYPE	JAN 2022	JAN 2023	JAN 2024	JAN 2025
IUU Fishing	19	9	17	6
Drug Smuggling	1	4	3	4
Contraband Smuggling	0	7	2	7
Human Smuggling	0	0	0	0
Maritme Incident	28	30	29	0
Poaching	15	2	22	10
Explosive and Firearms	0	0	0	0







MARITIME INCIDENT BULLETIN MONTHLY MAP JANUARY 2025

IUU FISHING

NUMBER OF IUU FISHING INCIDENTS (2020-2025)



INCIDENTS IN BRIEF

INCIDENT TYPE	JAN 2022	JAN 2023	JAN 2024	JAN 2025
Violation of Certificate Conditions	0	1	1	0
Harvesting Prohibited Species	8	4	8	2
Illegal Net	10	3	5	3
Illegal Methods	0	1	3	1
Explosive Fishing	1	0	0	0

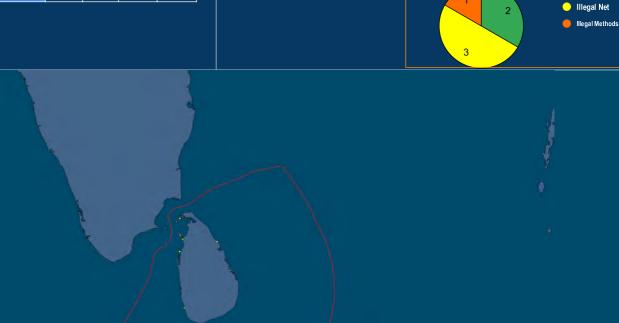
IUU FISHING – JANUARY 2025 SUMMARY

Statistics:

- 6 incidents in January 2025, compared to 17 in January 2024.
 Violation of Certificate Conditions: 0 incidents (down from 1 in 2024).
- Harvesting Prohibited Species: 2 incidents (down from 6 in 2024).
- Illegal Nets: 3 incidents (down from 2 in 2024).
- Illegal Methods: 1 incidents (down from 2 in 2024).
 Explosive Fishing: 0 incidents (unchanged from 2024).

Comments:

- The number of incidents in January 2025 has dropped a lot compared to January 2024, from 17 to just 6. This shows ood improvement in reducing illegal activities.
- Most violations have decreased, especially in harvesting prohibited species, which went down from 6 to 2. However, illegal net use has increased slightly, so more atte<mark>ntion may be pe</mark> Harvesting Prohibited Species





MARITIME INCIDENT BULLETIN MONTHLY MAP JANUARY 2025

POACHING

NUMBER OF POACHING INCIDENTS (2020-2025)



INCIDENTS IN BRIEF

INCIDENT TYPE	JAN 2022	JAN 2023	JAN 2024	JAN 2025
Eastern Coast	1	1	1	1
Palk Strait	6	0	5	4
Gulf of Mannar	2	0	8	1
Palk Bay	6	1	8	4
Others	0	0	0	0

POACHING INCIDENTS – JANUARY 2025 SUMMARY

Statistics:

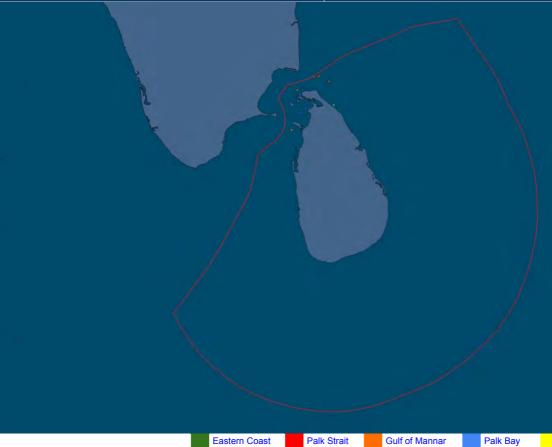
- 10 incident reported, down from January 2024(12 incidents) but up from December 2024 (09 incidents).
- reakdown by Area:
 - Palk Strait & Palk Bay same Incidents(4 inncidents)
 - Eastern Coast & Gulf of Mannar same Incidents(1 incidents) Palk Strait & Others no Incidents

Comments:

- The total incidents in January 2025 have slightly decreased compared to January 2024 but increased compared to ber 2024. This shows some progress but also a need for continued monitoring.The total incidents in January 2025 have slightly decreased compared to January 2024 hut increased compared to December 2024. This shows some progress but also a need for continued monitoring.

 No change in incidents by area, but it's good that some regions had no violations.







MARITIME INCIDENT BULLETIN MONTHLY MAP JANUARY 2025

MARITIME INCIDENTS

NUMBER OF MARITIME INCIDENTS (2020-2025)



INCIDENTS IN BRIEF

INCIDENT TYPE	JAN 2022	JAN 2023	JAN 2024	JAN 2025
Technical Failure	11	20	9	0
Fire onboard	0	0	0	0
EPIRB Alert	8	5	9	0
Man Over Board	0	0	0	0
Arrival Overdue	3	0	0	0
Capsized	2	0	1	0
Ground	0	1	1	0
Death	0	0	1	0
Patient onboard	3	2	4	0
Collision	0	0	0	0
No Communication	0	1	1	0
Other Incident	0	0	1	0

MARITIME INCIDENTS - JANUARY 2025 SUMMARY

NO INCIDENTS



Patient On board

Grounded	Overdue	Fire On board	Death
Man Overboard B	Boat	Other	

Distress Beacon Alert



MARITIME INCIDENT BULLETIN MONTHLY MAP JANUARY 2025

DRUG SMUGGLING

NUMBER OF DRUG SMUGGLING INCIDENTS (2020-2025)



INCIDENTS IN BRIEF

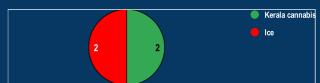
Drug Type	JAN 2022	JAN 2023	JAN 2024	JAN 2025
Heroin	1	1	2	0
Kerala cannabis	0	3	0	2
Ice	0	0	1	2
Tablets	0	0	0	0
Hashish	0	0	0	0
Local cannabis	0	0	0	0

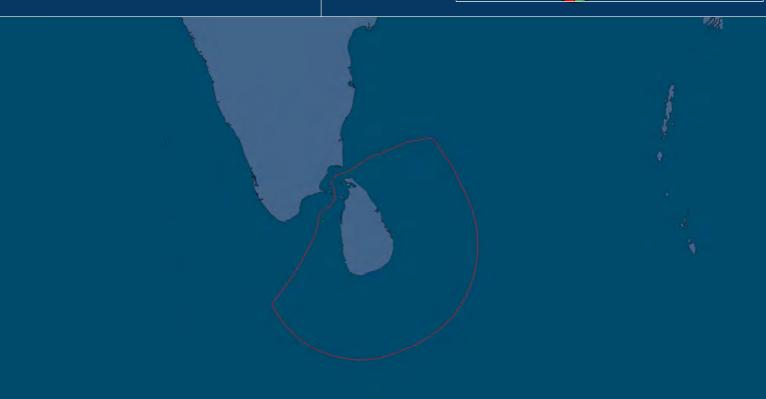
DRUG SMUGGLING INCIDENTS - JANUARY 2025 SUMMARY

- A total of 4 Drug smuggling incidents was recorded in January 2025, higher compared to January 2024
 Kerala cannabis peaked in 2023 (3 cases) and returned in 2025 (2 cases)
 Ice incidents increased from 1 in 2024 to 2 in 2025.

Comments:

- Heroin cases dropped to zero, while Ice cases are rising Kerala cannabis incidents fluctuated, showing inconsistent trends. No reported incidents for Tablets, Hashish, and Local Cannabis suggest either low prevalence or underreporting





Hashish

Tablets

Local cannabis

Kerala Canabis

Heroin



MARITIME INCIDENT BULLETIN MONTHLY MAP JANUARY 2025

CONTRABAND SMUGGLING

NUMBER OF CONTRABAND SMUGGLING INCIDENTS (2020-2025)



INCIDENTS IN BRIEF

INCIDENT TYPE	JAN 2022	JAN 2023	JAN 2024	JAN 2025
Cardamom	0	0	0	1
Glyphosate	0	2	0	0
Gold	0	0	0	1
Kendu leaves	0	5	2	2
Other	0	0	0	3
Turmeric	0	2	0	0

CONTRABAND SMUGGLING INCIDENTS - JANUARY 2025 SUMMARY

Statistics:

- A total of 7 contraband smuggling incidents was recorded in January 2025, higher compared to both January 2024 (2 incidents) and December 2024 (4 incidents).
- Total incidents in January 2025 involved the smuggling of kendu leaves & other incidents

Comments:

- Smuggling incidents increased in January 2025 compared to both last year and last month, which is a concern.
 The incidents involved kendu leaves and other items, so stricter controls are needed to prevent further smuggl ents involved kendu leaves and other items, so stricter controls are needed to prevent further smuggling.

3



6

Other

Turmeric

Cardamom Gold

Kendu leaves



MARITIME INCIDENT BULLETIN MONTHLY MAP JANUARY 2025

HUMAN SMUGGLING

NUMBER OF HUMAN SMUGGLING INCIDENTS (2020-2025)



INCIDENTS IN BRIEF

INCIDENT TYPE	JAN	JAN	JAN	JAN
	2022	2023	2024	2025
Human Smuggling	0	0	0	0

HUMAN SMUGGLING INCIDENTS - JANUARY 2025 SUMMARY

NO INCIDENTS





MARITIME INCIDENT BULLETIN MONTHLY MAP JANUARY 2025

EXPLOSIVE AND FIREARMS

NUMBER OF EXPLOSIVE & FIREARMS INCIDENTS (2020-2025)



INCIDENTS IN BRIEF

INCIDENT TYPE	JAN	JAN	JAN	JAN
	2022	2023	2024	2025
Water Gel Sticks	0	0	0	0

EXPLOSIVE AND FIREARMS INCIDENTS – JANUARY 2025 SUMMARY

NO INCIDENTS





EXECUTIVE SUMMARY – JANUARY 2025

Illegal, Unreported, and Unregulated (IUU) Fishing: Illegal, Unreported, and Unregulated (IUU) Fishing: A total of 6 IUU fishing incidents were recorded in January 2025, significantly lower than 11 in January 2024. Key observations include:

Incidents involving illegal nets increased to 3 (from 5 in 2024).

Harvesting prohibited species dropped dramatically to 2 (from 8 in 2024).

Explosive fishing 0 incidents (from 0 in 2024).

The overall decline reflects progress, though targeted enforcement for illegal nets is required.

<u>Poaching</u>: 10 poaching incident was reported in January 2025, a decrease compared to January 2024 (22 incidents). Palk Bay & Palk Strait remains a hotspot for activity. Other areas showed no poaching incidents, indicating shifts in patterns.

Maritime Incidents: No incidents of Maritime Incidents were reported in January 2025

Drug Smuggling: 04 Drug Smuggling incident were reported in January 2025

<u>Contraband Smuggling</u>: Seven contraband smuggling incidents were reported in January 2025, Growth as January 2024. These involved kendu leaves & Others.

<u>Human Smuggling</u>: No incidents of human smuggling were reported in January 2025, maintaining stability in this category.

Explosive and Firearms Smuggling: No incidents were reported, consistent with previous months.

Overall Analysis: Illegal Fishing (IUU): Cases dropped from 11 to 6, showing good progress. However, illegal net use increased, needing better enforcement. Poaching: Cases dropped sharply from 22 to 10, but Palk Bay and Palk Strait remain key trouble spots. No reported Maritime incidents. Drug Smuggling increased, which is a positive sign.Contraband Smuggling: Increased to 7 cases, mainly involving kendu leaves and other items. Stronger controls are needed.Human & Firearms Smuggling: No incidents, showing stability in these areas. Conclusion: While illegal fishing and poaching have decreased, contraband smuggling has increased. Continued enforcement is needed to maintain progress and reduce violations further.